

SPECIFICATION FOR APPROVAL

:

:

:

CUSTOMER

MOTOR TYPE

DESCRIPTION

DIMENSIONS

MODEL

SUNON SPEC. NO. CUSTOMER APPROVAL NO.

(AUTHORIZED)

APPROVED BY

CUSTOMER



: MagLev Motor Fan

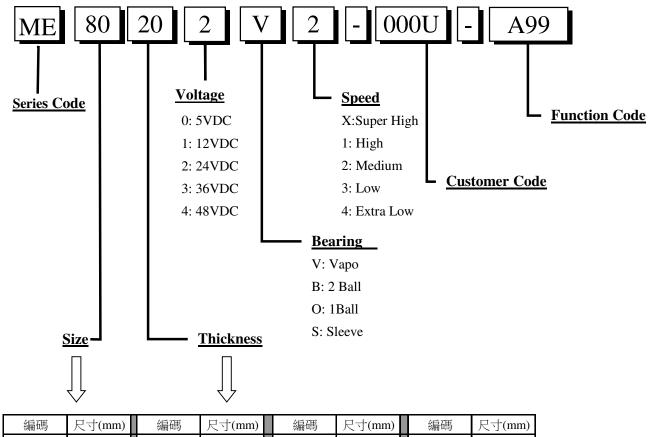
- : 80X80X20 mm
- : ME80202V2-000U-A99
- : D08043760G-01

						SPEC.NO	D08043760G-01		
						ISSUE DATE	12.06.2017		
DRAWN	Gill	CHECKED	Dolphin	APPROVED	Smart	EDITION	1		
						REVISION DATE	07.22.2021		
						E.SPEC	E11000251		
建準電権	建準電機工業股份有限公司								
SUNONWEALTH ELECTRIC MACHINE INDUSTRY CO., LTD.									
NO. 30, LN. 296, XINYA RD., QIANZHEN DIST., TEL:886-7-8135888									
KAOHSIUNG CITY 80673, TAIWAN (R.O.C) FAX:886-7-8230505/8230606/8231010									
URL:http://www.sunon.com E-mail: sunon@email.sunon.com.tw									



機密文件 禁止拷貝

I. MODEL NUMBERING SY Starfidentiality Copy Forbidden



編碼	尺寸(mm)	編碼	尺寸(mm)		編碼	尺寸(mm)		編碼	尺寸(mm)
01~09	01~09	A0~A9	100~109		K0~K9	200~209		V0~V9	300~309
10~19	10~19	B0~B9	110~119		L0~L9	210~219		W0~W9	310~319
20~29	20~29	C0~C9	120~129		M0~M9	220~229		X0~X9	320~329
30~39	30~39	D0~D9	130~139		N0~N9	230~239		Y0~Y9	330~339
40~49	40~49	E0~E9	140~149		P0~P9	240~249		Z0~Z9	340~349
50~59	50~59	F0~F9	150~159		Q0~Q9	250~259			
60~69	60~69	G0~G9	160~169		R0~R9	260~269			
70~79	70~79	H0~H9	170~179		S0~S9	270~279			
80~89	80~89	I0~I9	180~189		T0~T9	280~289			
90~99	90~99	J0~J9	190~199		U0~U9	290~299			
	01~09 10~19 20~29 30~39 40~49 50~59 60~69 70~79 80~89	01~09 01~09 10~19 10~19 20~29 20~29 30~39 30~39 40~49 40~49 50~59 50~59 60~69 60~69 70~79 70~79 80~89 80~89	01~09 01~09 A0~A9 10~19 10~19 B0~B9 20~29 20~29 C0~C9 30~39 30~39 D0~D9 40~49 40~49 E0~E9 50~59 50~59 F0~F9 60~69 60~69 G0~G9 70~79 70~79 H0~H9 80~89 80~89 I0~I9	01~0901~09A0~A9100~10910~1910~19B0~B9110~11920~2920~29C0~C9120~12930~3930~39D0~D9130~13940~4940~49E0~E9140~14950~5950~59F0~F9150~15960~6960~69G0~G9160~16970~7970~79H0~H9170~17980~8980~89I0~I9180~189	01~09 01~09 A0~A9 100~109 10~19 10~19 B0~B9 110~119 20~29 20~29 C0~C9 120~129 30~39 30~39 D0~D9 130~139 40~49 40~49 E0~E9 140~149 50~59 50~59 F0~F9 150~159 60~69 60~69 G0~G9 160~169 70~79 70~79 H0~H9 170~179 80~89 80~89 I0~19 180~189	01~09 01~09 A0~A9 100~109 K0~K9 10~19 10~19 B0~B9 110~119 L0~L9 20~29 20~29 C0~C9 120~129 M0~M9 30~39 30~39 D0~D9 130~139 N0~N9 40~49 40~49 E0~E9 140~149 P0~P9 50~59 50~59 F0~F9 150~159 Q0~Q9 60~69 60~69 G0~C9 160~169 R0~R9 70~79 70~79 H0~H9 170~179 S0~S9 80~89 80~89 I0~I9 180~189 T0~T9	01~0901~09A0~A9100~109K0~K9200~20910~1910~19B0~B9110~119L0~L9210~21920~2920~29C0~C9120~129M0~M9220~22930~3930~39D0~D9130~139N0~N9230~23940~4940~49E0~E9140~149P0~P9240~24950~5950~59F0~F9150~159Q0~Q9250~25960~6960~69G0~G9160~169R0~R9260~26970~7970~79H0~H9170~179S0~S9270~27980~8980~89I0~I9180~189T0~T9280~289	01~0901~09A0~A9100~109K0~K9200~20910~1910~19B0~B9110~119L0~L9210~21920~2920~29C0~C9120~129M0~M9220~22930~3930~39D0~D9130~139N0~N9230~23940~4940~49E0~E9140~149P0~P9240~24950~5950~59F0~F9150~159Q0~Q9250~25960~6960~69G0~G9160~169R0~R9260~26970~7970~79H0~H9170~179S0~S9270~27980~8980~89I0~I9180~189T0~T9280~289	01~0901~09A0~A9100~109K0~K9200~209V0~V910~1910~19B0~B9110~119L0~L9210~219W0~W920~2920~29C0~C9120~129M0~M9220~229X0~X930~3930~39D0~D9130~139N0~N9230~239Y0~Y940~4940~49E0~E9140~149P0~P9240~249Z0~Z950~5950~59F0~F9150~159Q0~Q9250~25960~6960~69G0~G9160~169R0~R9260~26970~7970~79H0~H9170~179S0~S9270~27980~8980~89I0~I9180~189T0~T9280~289



建準電機 SUNONWEALTH Page 2 of 14

機密文件 禁止拷貝

Confidentiality Copy Forbidden

II. SPECIFICATION

1. MECHANICAL CHARACTERISTIC

MOTOR DESIGN	2 phases, 4-poles Brushless DC motor				
BEARING SYSTEM	Precise Vapo bearing system				
DIMENSIONS	See Page 6				
MATERIALS OF FRAME	Thermoplastic PBT of UL 94V-0				
MATERIALS OF FAN BLADE	Thermoplastic PBT of UL 94V-0				
DIRECTION OF ROTATION	Counter-clockwise viewed from front of fan blade				
MOUNTING HOLES	Diameter 4.3 mm in 8 holes				
WEIGHT	66 g				

2. ELECTRIC CHARACTERISTIC

RATED VOLTAGE	24 VDC
RATED CURRENT	51 mA / Max. 59 mA
RATED POWER CONSUMPTION	1.23 WATTS / Max. 1.42 WATTS
OPERATING VOLTAGE RANGE	8~27.6 VDC
STARTING VOLTAGE	8 VDC (25 deg. C POWER ON/OFF)
OPERATING TEMPERATURE RANGE	-10 to + 70 deg. C
STORAGE TEMPERATURE RANGE	-40 to + 70 deg. C



建準電機 SUNONWEALTH Page 3 of 14

3. PERFORMANCE CHARACTERISTIC Onfidentiality Copy Forbidden

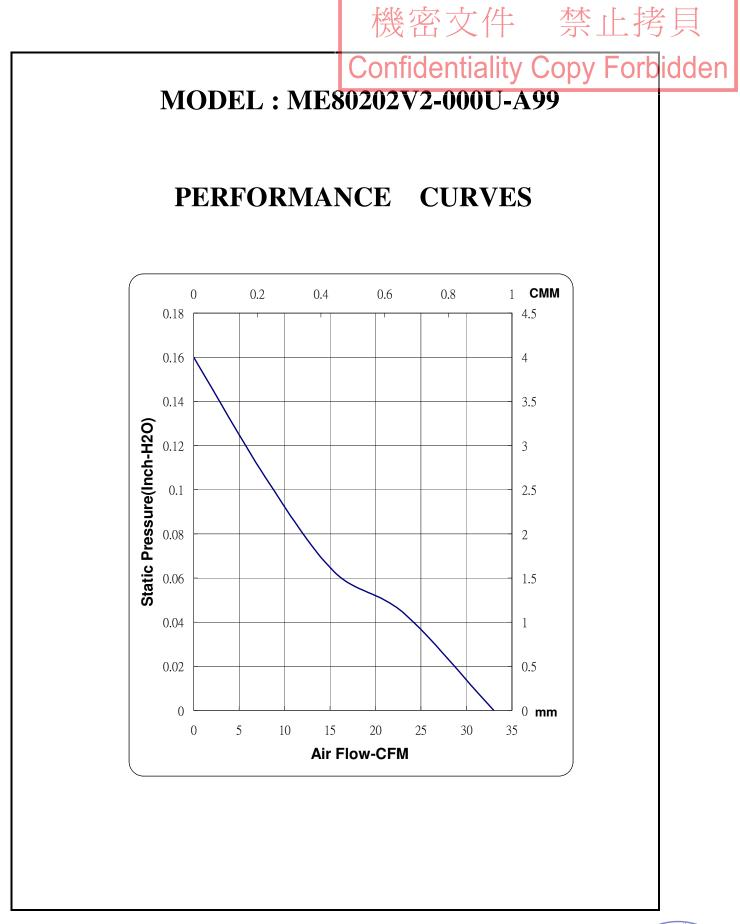
機密文件 禁止拷貝

RATED SPEED	3000 RPM ± 10% at rated voltage			
AIR FLOW	33.0 CFM			
STATIC PRESSURE	0.16 Inch-H2O			
ACOUSTIC NOISE	35.0 dB(A)			
AIR FLOW V.S. PRESSURE	See Page 5			
INSULATION CLASS	UL Class A			
INSULATION RESISTANCE PLASTIC HOUSING	10M ohm at 500 VDC between internal stator and lead wire (+)			
DIELECTRIC STRENGTH	Applied AC 500 V for one minute or AC 600 V for 2 Seconds between housing and lead wire (+)			
LIFE EXPECTANCY	70,000 hrs at 40 deg. C, 65% humidity, 90% CL.			
PROTECTION	✓ Automatic Restart Note: The motor will shut down when rotor was locked, then auto restart within 10 seconds.			
	□Polarity Protection			

4. SAFETY

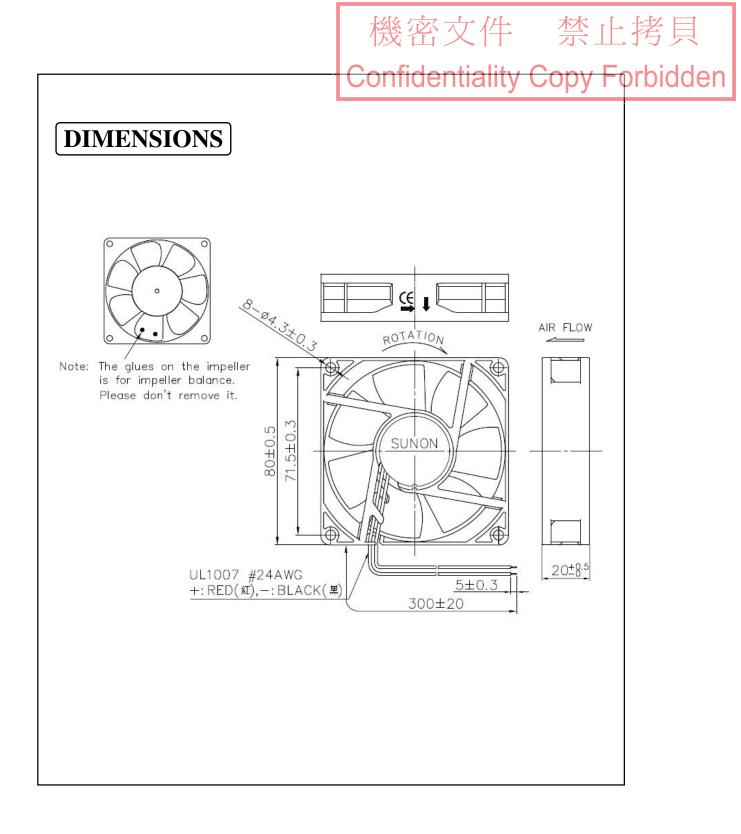
SAFETY	UL	CUR	TUV	CE	UKCA
NO.	E77551	E77551	\checkmark	\checkmark	\checkmark

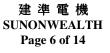
建準電機 SUNONWEALTH Page 4 of 14



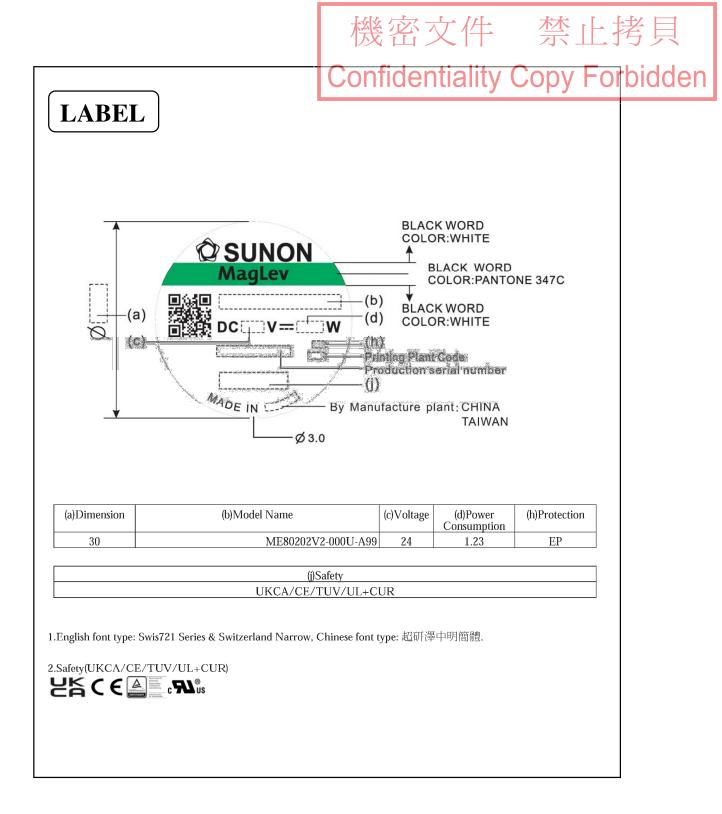
建準電機 SUNONWEALTH Page 5 of 14













建準電機 SUNONWEALTH Page 7 of 14

III. OTHER SPECIFIED TESTING

Confidentiality Copy Forbidden

密文件 禁止拷

The following is a general description of certain tests that are performed on representative SUNON fans. Nothing in this document is intended to suggest that these tests are performed on every model of SUNON fan. Moreover, the descriptions that follow each test are meant only to provide a general explanation of each test. If you would like a more detailed explanation as to any test identified in this Section, SUNON can provide such an explanation upon request.

1. DROP PROOF TEST

Fans are packaged in a standard size shipping box and are dropped to the ground from certain heights and angles depending on the weight of the particular box.

2. HUMIDITY PROOF TEST

The fan is operated for 96 continuous hours in an environment with humidity of 90% to 95% RH at 60°C \pm 2°C.

3. VIBRATION PROOF TEST

Vibration with an amplitude 2mm and a frequency of 5-55-5hz is applied in all 3 directions (X,Y,Z), in cycles of 1 hour each, for a total vibration time of 3hours.

4. THERMAL CYCLING TEST

The fan is operated in a testing chamber for 50 cycles. In each cycle, the temperature is gradually increased from -10°C to 70°C for 90 minutes, and subsequently operated at 70°C for 120 minutes. The temperature is then gradually decreased from 70°C to -10°C for 90 minutes, and subsequently operated at -10°C for 120 minutes.

5. SHOCK PROOF TEST

100G of force is applied in the 3 directions (X,Y, and Z) for 2 milliseconds each.

6. LIFE EXPECTANCY

The "Life Expectancy" of SUNON fans is determined in SUNON's reliability test laboratory by using temperature chambers. The "Life Expectancy" of this fan has not been evaluated for use in combination with any end application. Therefore, the Life Expectancy Test Reports (L10 and MTTF Report) that relate to this fan are only for reference.



建準電機 SUNONWEALTH Page 8 of 14

IV. CHARACTERISTIC DEFINITION Confidentiality Copy Forbidden

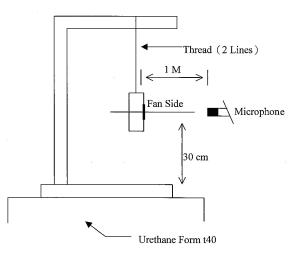
了文件

禁止拷

The following is a general description of certain tests that are performed on representative SUNON fans in order to determine the specifications of the fan. Nothing in this document is intended to suggest that these tests are performed on every model of SUNON fan. Moreover, the descriptions that follow each test are meant only to provide a general explanation of each test. If you would like a more detailed explanation as to any test identified in this Section, SUNON can provide such an explanation upon request.

1. ACOUSTICAL NOISE

Measured in a semi-anechoic chamber with background noise level below 15dB(A).



1 METER FROM MICROPHONE TO FAN INTAKE

The fan is running in free air under shaft horizontal condition with the microphone at distance of one meter from the fan intake.

2. INPUT POWER

Measured after continuous 10 minute operation at rated voltage in clean air (STATIC PRESSURE=0), and at ambient temperature of 25 degrees C under shaft horizontal condition.

3. RATED CURRENT

Measured after continuous 10 minute operation at rated voltage in clean air (STATIC PRESSURE=0), and at ambient temperature of 25 degrees C under shaft horizontal condition.



建準電機 SUNONWEALTH Page 9 of 14

4. RATED SPEED

邊密文件 禁止拷貝 onfidentiality Copy Forbidden Measured after continuous 10 minute operation at rated voltage in clean air

(STATIC PRESSURE=0), and at ambient temperature of 25 degrees C under shaft horizontal condition.

5. STARTING VOLTAGE

Measured the voltage which enables to start the fan in the clean air (static pressure = 0) by switching on at the voltage under shaft horizontal condition. It is not at continuously increasing voltage adjustment.

6. LOCKED ROTOR CURRENT

Measured immediately after the fan blade is locked.

7. AIR FLOW AND STATIC PRESSURE

The performance specification of air flow and static pressure shown in this specification for approval is measured using the exhaust method. A double chamber is used in accordance with AMCA 210 standard or DIN 24163 specification . The values are recorded when the fan speed has stabilized at rated voltage.

8. INSULATION RESISTANCE

- **1. PLASTIC HOUSING:**
 - (1) Measured between internal stator and lead wire(+).
 - (2) Measured between housing and lead wire(+).

2. ALUMINIUM HOUSING:

Measured between internal stator and lead wire(+).

9. DIELECTRIC STRENGTH

Measure between housing and lead wire(+).



SUNONWEALTH Page 10 of 14

V. NOTE

機密文件 禁止拷貝 Confidentiality Copy Forbidden

I .SAFETY

- 1. DO NOT use or operate this fan in excess of the limitations set forth in this specification. SUNON is not responsible for the non-performance of this fan and/or any damages resulting from its use, if it is not used or operated in accordance with the specifications.
- SUNON recommends adding a protection circuit to the product or application in which this fan is installed, such as a thermo-fuse, or current-fuse or thermo-protector. The failure to use such a device may result in smoke, fire, electric shock by insulation degradation in cases of motor lead short circuit, overload, or over voltage, and/or other failure.
- 3. SUNON recommends installing a protection device to the product or application in which this fan is installed if there is a possibility of reverse-connection between VDC (+) and GND (-). The failure to install such a device may result in smoke, fire, and/or destruction, although these conditions may not manifest immediately.
- 4. This fan must be installed and used in compliance with all applicable safety standards and regulations.
- 5. Use proper care when handling and/or installing this fan. Improper handling or installation of this fan may cause damage that could result in unsafe conditions.
- 6. Use proper care during installation and/or wiring. Failure to use proper care may cause damage to certain components of the fan including, but not limited to, the coil and lead wires, which could result in smoke and/or fire.
- 7. DO NOT use power or ground PWM to control the fan speed. If the fan speed needs to be adjusted, please contact SUNON to customize the product design for your application.
- 8. For critical or extreme environments, including non stop operation, please contact SUNON and we will gladly provide assistance with your product selection to ensure an appropriate cooling product for your application.



建準電機 SUNONWEALTH Page 11 of 14

II. SPECIFICATION MODIFICATIO

1. SUNON offers engineering assistance on fan installation and cooling system design.

機密文件 禁止拷貝 onfidentiality Copy Forbidden

- 2. All changes, modifications and/or revisions to the specifications, if any, are incorporated in the attached specifications.
- 3. No changes, modifications and/or revisions to these specifications are effective absent agreement, by both SUNON and the customer, in writing.
- 4. This fan will be shipped in accordance with the attached specification unless SUNON and the customer have agreed otherwise, in writing, as specified in Paragraph 3, above.

III. OTHER

- 1. When building your device, please examine thoroughly any variation of EMC, temperature rise, life data, quality, etc. of this product by shock/drop/vibration testing, etc. If there are any problems or accidents in connection with this product, it should be mutually discussed and examined.
- 2. Use proper care when handling this fan. Components such as fan holders or bearings may be damaged, if touched with fingers or other objects. Additionally, static electricity (ESD) may damage the internal circuits of the fan.
- 3. DO NOT operate this fan in proximity to hazardous materials such as organic silicon, cyanogens, formalin, phenol, or corrosive gas environments including, but not limited to, H₂S, SO₂, NO₂, or Cl₂.
- 4. SUNON recommends that you protect this fan from exposure to outside elements such as dust, condensation, humidity or insects. Exposure of this fan to outside elements such as dust, condensation, humidity or insects may affect its performance and may cause safety hazards. SUNON does not warrant against damage to the product caused by outside elements.

Re: The term can be excluded, if the fan has been with IP design and meets customer's IP requirement.

建準電機 SUNONWEALTH Page 12 of 14



5. This fan must be installed properly and secure on figure noticing they carepy Forbidden harsh resonance, vibration, and noise.

密文件 禁止拷貝

- 6. Fan guards may prevent injury during handling or installation of the fan and are available for sale with this fan.
- 7. Unless otherwise noted, all testing of this fan is conducted at 25°C ambient temperature and sixty-five percent (65%) relative humidity.
- DO NOT store this fan in an environment with high humidity. This fan must be stored in accordance with the attached specifications regarding storage temperature. If this fan is stored for more than 6 months, SUNON recommends functional testing before using.
- SUNON reserves the right to use components from multiple sources at its discretion. The use of components from other sources will not affect the specifications as described herein.
- 10. The "Life Expectancy" of this fan has not been evaluated for use in combination with any end application. Therefore, the Life Expectancy Test Reports (L10 and MTTF Report) that relate to this fan are only for reference.

VI. WARRANTY

This fan is warranted against all defects which are proved to be fault in our workmanship and material for one year from the date of our delivery. The sole responsibility under the warranty shall be limited to the repair of the fan or the replacement thereof, at SUNON's sole discretion. SUNON will not be responsible for the failures of its fans due to improper handing, misuse or the failure to follow specifications or instructions for use. In the event of warranty claim, the customer shall immediately notify SUNON for verification. SUNON will not be responsible for any consequential damage to the customer's equipment as a result of any fans proven to be defective.



建準電機 SUNONWEALTH Page 13 of 14

Confidentiality Copy Forbidden

機密文件 禁止拷貝

Declaration of RoHS

Control declaration of environment-related substances/materials

1. In accordance with the Restriction of Hazardous Substances (RoHS) Directive 2011/65/EU, SUNON product have complied with law and discipline not to employ the forbidden substances, and restrict the allowable concentration of some limited substances deliberately in our components.

No		Criteria	
1	CFCs & HCFCs (ozone depletin	Forbidden	
2	Chlorinated Organic Solvent	Forbidden	
		Plastic (Frame, Impeller, wire harness, etc.)	<100ppm
	Lead and its compounds	Solder	<1000ppm
3		Steel alloy	<3500ppm
		Aluminium alloy	<4000ppm
		Copper alloy	<4wt%
		Solder	<20ppm
4	Cadmium and its compounds	Parts composed of metals containing zinc (e.g. brass, zinc for die casting)	<100ppm
		Plastic	<5ppm
5	PBBs and PBDEs	Forbidden	
6	PCB and PCT	Forbidden	
7	CP, Short-chain Chlorinated pa	Forbidden	
8	Mirex	Forbidden	
9	PCN	Forbidden	
10	Hexavalent Chromium compou	<100ppm	
11	Mercury and its compounds	Forbidden	
12	Asbestos	Forbidden	
13	Organic Tin compounds	Forbidden	
14	Azo compounds	Forbidden	
15	TBBP-A in external case plastic	<1000ppm	
16	Nickel in external case parts, which	<1000ppm	
17	Hexabromocyclododecane (HB	<1000ppm	
18	Di-butyl Phthalate (DBP)	<1000ppm	
19	Benzyl butyl Phthalate (BBP)	<1000ppm	
20	Di-ethylhexyl Phthalate (DEHP	<1000ppm	
21	Di-isobutyl Phthalate (DIBP)	<1000ppm	



建準電機 SUNONWEALTH Page 14 of 14