

Fair-Rite Products Corp. PO Box J.One Commercial Row, Wallkill, NY 12589-0288 Phone: (888) 324-7748 www.fair-rite.com

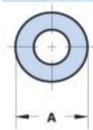
Fair-Rite Product's Catalog Part Data Sheet, 2643103002 Printed: 2010-11-09

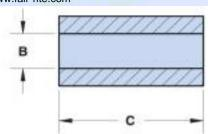












Part Number: 2643103002

Frequency Range: Broadband Frequencies 25-300 MHz (43 material)

Description: 43 ROUND CABLE CORE

Application: Suppression Components

Where Used: Cable Component

Part Type: Round Cable EMI Suppression Cores

## **Mechanical Specifications**

Weight: 116.000(g)

## Part Type Information

Fair-Rite offers a broad selection of ferrite EMI suppression cable cores in several materials with guaranteed minimum impedance specifications.

- -All cable cores have been burnished to remove the sharp edges.
- -The column 'H' (Oe) gives for each cable core the calculated dc bias field in oersted for 1 turn and 1 ampere direct current. The actual dc H field in the application, is this value of 'H' times the actual NI (ampere-turns) product. For the effect of the dc bias on the impedance of the core material, see the figures 18-23 in the application note 'How to choose Ferrite Components for EMI Suppression'.
- -Suppression cable cores are controlled for impedances only. The impedances listed are typical values. Minimum impedance values are specified for the + marked frequencies. The minimum guaranteed impedance is the listed impedance less 20%.
- -Single turn impedance tests for 31, 43 and 46 material cores are performed on the 4193A Vector Impedance Meter. The 61 material parts are tested on the 4191A RF Impedance Analyzer. Cores are tested with the shortest Practical wire length.
- -Performance curves for individual components can be viewed by clicking on the part number in the chart.
- -For smaller suppression parts, refer to the EMI Suppression Bead section of our catalog.
- -For any cable suppression core not listed here, feel free to contact our customer service group for availability and pricing.
- -The 'C' dimension, the core length, can be modified to suit specific applications.
- -Our Expanded Cable and Suppressor Kit (part number 0199000005) Contains a selection of these suppression cores.
- -Explanation of Part Numbers: Digits 1 & 2 = product class, 3 & 4 material grade and last digit 2 = burnished.



Fair-Rite Products Corp. PO Box J,One Commercial Row, Wallkill, NY 12589-0288 Phone: (888) 324-7748 www.fair-rite.com

Fair-Rite Product's Catalog Part Data Sheet, 2643103002 Printed: 2010-11-09









# **Mechanical Specifications**

| Dim | mm    | mm    | nominal | inch  |
|-----|-------|-------|---------|-------|
|     |       | tol   | inch    | misc. |
| Α   | 31.10 | ±0.85 | 1.225   |       |
| В   | 19.05 | ±0.60 | 0.750   | -     |
| С   | 50.80 | ±1.00 | 2.000   | -     |
| D   | -     | -     | -       | -     |
| E   | -     | -     | -       | -     |
| F   | -     | -     | -       | -     |
| G   | -     | -     | -       | -     |
| Н   |       |       | -       | -     |
| J   |       |       | -       | -     |
| K   | -     | -     | -       | -     |

# **Electrical Specifications**

| Typical Impedance ( $\Omega$ ) |     |  |
|--------------------------------|-----|--|
| 10 MHz                         | 105 |  |
| 25 MHz+                        | 195 |  |
| 100 MHz+                       | 330 |  |
| 250 MHz                        | 310 |  |

| Electrical Properties |     |
|-----------------------|-----|
| H(Oe)                 | .17 |

## **Land Patterns**

| V | W<br>ref | Х | Υ | Z |
|---|----------|---|---|---|
| - | -        |   |   |   |

# Winding Information

| Turns  | Wire | 1st Wire | 2nd Wire |
|--------|------|----------|----------|
| Tested | Size | Length   | Length   |
| -      | -    | -        | -        |

## **Reel Information**

| Tape Width | Pitch | Parts 7 " | Parts 13 " | Parts 14 " |
|------------|-------|-----------|------------|------------|
| mm         | mm    | Reel      | Reel       | Reel       |
| -          | -     | -         | -          | -          |

# Package Size

| Pkg Size |
|----------|
| -        |
| (-)      |

### Connector Plate

| # Holes | # Rows |
|---------|--------|
| -       | -      |

### Legend

+ Test frequency

Preferred parts, the suggested choice for new designs, have shorter lead times and are more readily available.

The column H(Oe) gives for each bead the calculated dc bias field in oersted for 1 turn and 1 ampere direct current. The actual dc H field in the application is this value of H times the actual NI (ampere-turn) product. For the effect of the dc bias on the impedance of the bead material, see figures 18-23 in the application note How to choose Ferrite Components for EMI Suppression.

A ½ turn is defined as a single pass through a hole.

∠I/A - Core Constant

A<sub>e</sub>: Effective Cross-Sectional Area

 $A_{l}$  - Inductance Factor  $\left(\frac{L}{N^2}\right)$ 

I e: Effective Path Length

Ve: Effective Core Volume

NI - Value of dc Ampere-turns

N/AWG - Number of Turns/Wire Size for Test Coil



Fair-Rite Product's Catalog Part Data Sheet, 2643103002 Printed: 2010-11-09









# **Ferrite Material Constants**

0.25 cal/g/°C Specific Heat ..... Thermal Conductivity ..... 10x10<sup>-3</sup> cal/sec/cm/°C Coefficient of Linear Expansion ..... 8 - 10x10-6/°C Tensile Strength ..... 4.9 kgf/mm<sup>2</sup> Compressive Strength ..... 42 kgf/mm<sup>2</sup> 15x103 kgf/mm2 Young's Modulus ..... Hardness (Knoop)..... 650 Specific Gravity .....  $\approx 4.7 \text{ g/cm}^3$ The above quoted properties are typical for Fair-Rite MnZn and NiZn ferrites.

See next page for further material specifications.



Fair-Rite Products Corp. PO Box J,One Commercial Row, Wallkill, NY 12589-0288 Phone: (888) 324-7748 www.fair-rite.com

This NiZn is our most popular ferrite for suppression of conducted EMI from 20 MHz to 250 MHz. This material is also used for inductive applications such as high frequency common-mode chokes.

EMI suppression beads, beads on leads, SM beads, multi-aperture cores, round cable EMI suppression cores, round cable snap-its, flat cable EMI suppression cores, flat cable snap-its, miscellaneous suppression cores, bobbins, and toroids are all available in 43 material.

Fair-Rite Product's Catalog Part Data Sheet, 2643103002

Printed: 2010-11-09





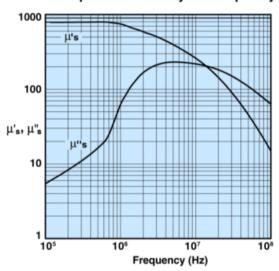




#### 43 Material Characteristics:

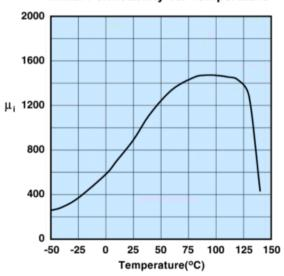
| Property   | Unit    | Symbol         | Value             |
|--|---------|----------------|-------------------|
| Initial Permeability  ® B < 10 gauss                       |         | $\mu_{i}$      | 800               |
| Flux Density   | gauss   | В              | 2900              |
| @ Field Strength   | oersted | н              | 10                |
| Residual Flux Density                                      | gauss   | B <sub>r</sub> | 1300              |
| Coercive Force   | oersted | H <sub>o</sub> | 0.45              |
| Loss Factor  | 10-6    | tan δ/μ;       | 250               |
| @ Frequency  | MHz     |                | 1.0               |
| Temperature Coefficient of Initial Permeability (20 -70°C) | %/°C    |                | 1.25              |
| Curie Temperature  | °C      | T <sub>c</sub> | >130              |
| Resistivity  | Ωcm     | ρ              | 1x10 <sup>5</sup> |

### Complex Permeability vs. Frequency



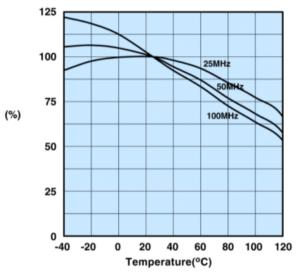
Measured on a 17/10/6mm toroid using the HP 4284A and the HP 4291A.

### Initial Permeability vs. Temperature



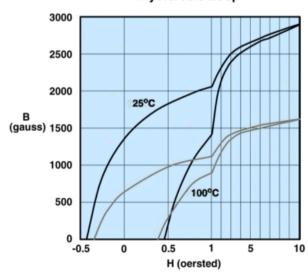
Measured on a 17/10/6mm toroid at 100kHz.

## Percent of Original Impedance vs. Temperature



Measured on a 2643000301 using the HP4291A.

#### Hysteresis Loop



Measured on a 17/10/6mm toroid at 10kHz.



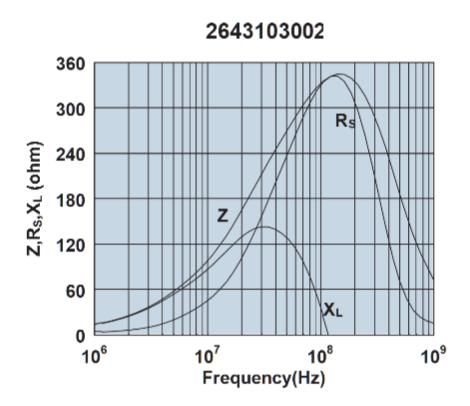
Fair-Rite Product's Catalog Part Data Sheet, 2643103002 Printed: 2010-11-09











Impedance, reactance, and resistance vs. frequency.