

# **AEC Electronics Company Limited.** PRODUCT SPECIFICATION

# **Ceramic Filter**

AEC PART NUMBER / SPEC. NO: **ACLTCS10.7BW590** 

**CUSTOMER**: Schukat electronic Vertriebs GmbH

**RoHS** Compliant



This model is ROHS compliance according to the ROHS directive 2002/95/EC

Customer's Name	Schukat electronic Vertriebs GmbH	
Production Name	Ceramic Filter	
Frequency	10.7MHz	
Model No	ACLTCS10.7BW590	
Issue Date	21 <sup>st</sup> March, 2023	

Address: Room 602-603, Java Commercial Centre,

128 Java Road,

North Point, Hong Kong

Homepage: <a href="http://www.aeccrystal.com/">http://www.aeccrystal.com/</a>

Email: sales@aeccrystal.com Telephone: (852)-2856 0000

Fax (852) 2561 2161

Prepared	Inspection	Approved	
Nathan	Andy	Henkie	

Draduat Specification	<b>AEC Electronics Company Limited</b>	<b>Original Date</b>	11/11/2020
Troduct Specification	AEC Electronics Company Emilieu	PN:	ACLTCS10.7BW590

#### 1 · SCOPE

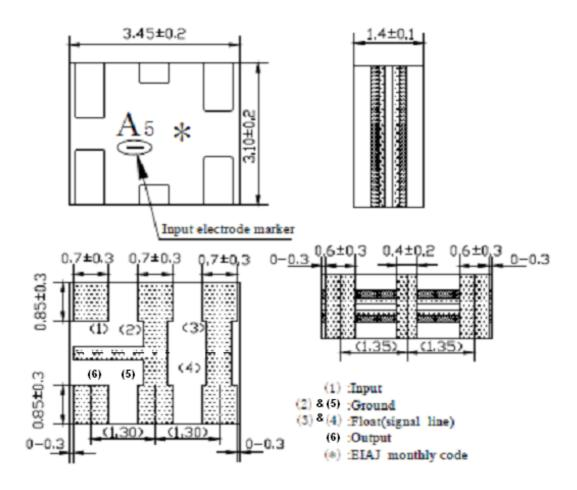
This specification shall cover the characteristics of the ceramic filter with the type ACLTCS10.7BW590

#### 2 · PART NO.

PART NUMBER	
ACLTCS10.7BW590	
CUSTOMER PART NO	

#### 3 · OUTLINE DIMENSIONS AND MARK

- 3.1 Appearance: No visible damage and dirt.
- 3.2 Construction: SMD ceramic packaging.
- 3.3 The products conform to the RoHS directive and national environment protection law.
- 3.4 Dimensions and mark



Product Specification	n AEC Electronics Company Limited	<b>Original Date</b>	11/11/2020
1 Toduct Specification	ALC Electronics Company Limited	PN:	ACLTCS10.7BW590

# **4 ELECTRICAL SPECIFICATIONS**

#### 4.1 RATING

Items	Content
Withstanding Voltage (V)	50 (DC · 1min)
Insulation Resistance Ri, ( $\mathbf{M}\Omega$ ) min.	100 (10V, 1min)
Operating Temperature Range (℃)	-20~+80
Storage Temperature Range (℃)	-40~+85

#### 4.2 ELECTRICAL SPECIFICATIONS

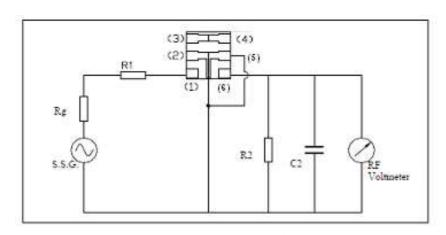
Items	Content
Center Frequency(fo)(MHz)	10.700±0.030
3dB Bandwidth(kHz)	280±50
20dB Bandwidth(kHz) max	590
Insertion Loss (dB)	3.0±2.0 (at minimum loss point)
Ripple (dB) max	1.0 (within 3dB Bandwidth)
Spurious Attenuation (dB) min	30 (9MHz-12MHz)
Input/Output Impedance(Ω)	330
Temp. Characteristic	±0.5% (−20°C to 80°C )

#### 5 · TEST

#### **5.1 Test Conditions**

Parts shall be tested under the condition ( Temp. :  $20\pm15^{\circ}$ C, Humidity :  $65\pm20\%$  R.H.) unless the standard condition(Temp. :  $25\pm2^{\circ}$ C, Humidity :  $65\pm5\%$  R.H.) is regulated to measure.

#### **5.2 Test Circuit**



R1=280  $\Omega$  (1±5%.) R2=330 $\Omega$ (1±5%.) Rg=50 $\Omega$ 

C2=10pF(Including stray capacitance and capacitance of RF Voltmeter)

S.S.G: Output Voltmeter

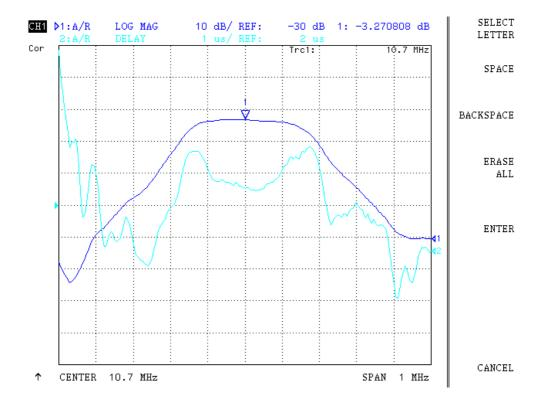
1: Input 2 (5) Ground 3 4 .Float (6) Output

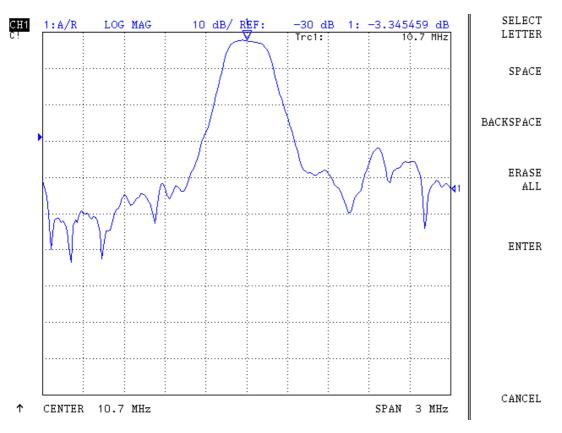
<b>Product Specification</b>	<b>AEC Electronics Company Limited</b>
------------------------------	--

Original Date
PN: A

11/11/2020 ACLTCS10.7BW590

# **6** · Frequency Characteristics





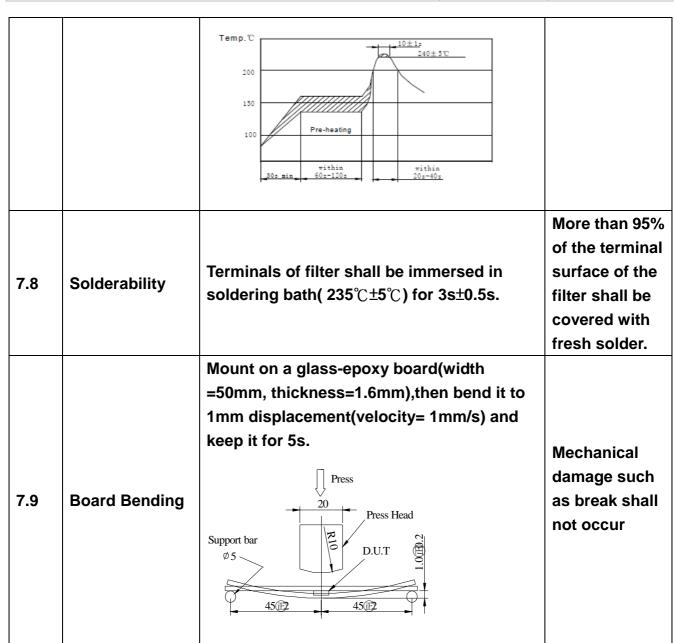
Product Specification	<b>AEC Electronics Company Limited</b>	<b>Original Date</b>	11/11/2020
1 Toduct Specification	AEC Electronics Company Elimited	PN:	ACLTCS10.7BW590

# 7. ENVIRONMENTAL TEST

No.	Item	Condition of Test		Performance Requirement
7.1	Humidity	Subject the filter at 40±2° R.H. for 96h, Filter shall being placed in natural c	It shall fulfill Table 1.	
7.2	High Temperature Exposure	Subject the filter to 85±2°C for 96h, Filter shall be measured after being placed in natural conditions for 1h.		It shall fulfill Table 1.
7.3	Low Temperature Exposure	Subject the filter to -40±2℃ for 96h, Filter shall be measured after being placed in natural conditions for 1h.		It shall fulfill Table 1.
7.4	Temperature Cycling	After temperature cycling of blow table was performed 5 times, Filter shall be measured after being placed in natural conditions for 1h.  Temperature  -20±3°C  30±3 min  30±3 min		It shall fulfill Table 1.
7.5	Vibration	Subject the filter to vibration for 2h.Each in x y and z axis with the amplitude of 1.5mm, The frequency shall be varied uniformly between the limits of 10Hz-55Hz-10Hz and then filter shall be measured.		It shall fulfill Table 1.
7.6	Mechanical Shock	Filter shall be measured after 3 times random dropping from the height of 1m on wooden plate.		No visible damage and it shall fulfill Table 1.
7.7	Soldering Test	Passed through the re-flow oven under the following condition and left at room temperature for 24h before measurement.		It shall fulfill Table 1.

# **Product Specification** AEC Electronics Company Limited

Original Date 11/11/2020 PN: ACLTCS10.7BW590



# (to be continued)

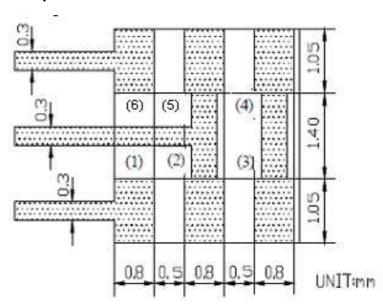
#### Table 1

Item	Characteristics after test	
Centre Frequency Drift(KHz) max	±30	
Insertion Loss Drift (dB) max	±2	
3dB Bandwidth Drift (KHz) max	±25	
20dB Bandwidth Drift (KHz) max ±60		
Note:The limits in the above table are referenced to the initial measurements.		

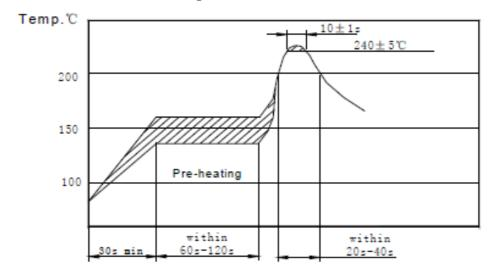
Product Specification	t Specification AEC Electronics Company Limited	Original Date	11/11/2020
1 Toduct Specification	AEC Electronics Company Eminted	PN:	ACLTCS10.7BW590

# 8 RECOMMENDED LAND PATTERN AND REFLOW SOLDERING STANDARD CONDITIONS

#### 8.1 Recommended land pattern



# 8.2 Recommended Reflow soldering standard condition

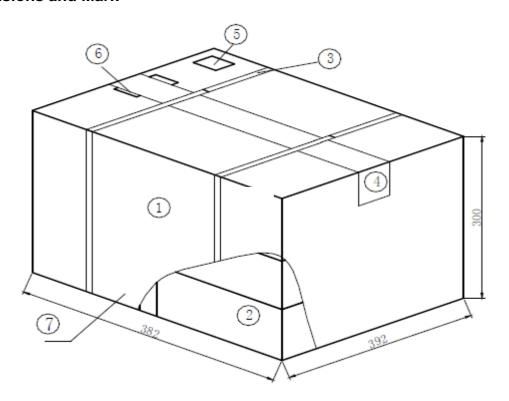


<b>Product Specification AEC E</b>	AFC Floetronies Company I imited	<b>Original Date</b>	11/11/2020
	AEC Electronics Company Limited	PN:	ACLTCS10.7BW590

#### 9 · PACKAGE

To protect the products in storage and transportation, it is necessary to pack them (outer and inner package).

- 9.1 On paper pack, the following requirements are requested.
- 9.1.1 Dimensions and Mark



NO.	Name	Quantity
1	Package	1
2	Inner Box	12
3	Belt	2.9 m
4	Adhesive tape	1.2 m
5	Label	1
6	Certificate of approval	1
7	Company Name, Address etc.	

#### 9.1.2 Section of package

Package is made of corrugated paper with thickness of 0.8cm.Package has 10 inner boxes, each box has 1 reels (each reel for plastic bag).

#### 8.1.3 Quantity of package

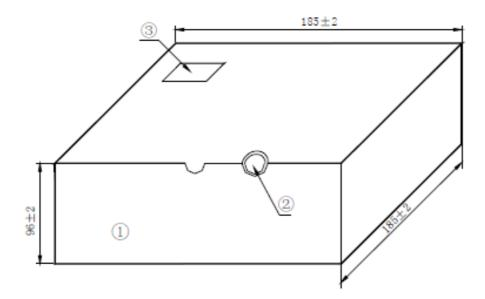
Per plastic reel 1000 pieces of piezoelectric ceramic part

Per inner box 5 reel

Product Specification AEC Electronics Company Limited	<b>Original Date</b>	11/11/2020
	ALC Electronics Company Limited	PN:

Per package 12 inner boxes (60000 pieces of piezoelectric ceramic part)

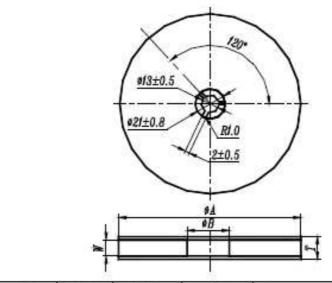
# 9.1.4 Inner Box Dimensions



NO.	Name	Quantity
1	Inner Box	1
2	QC Label	1
3	Label	1

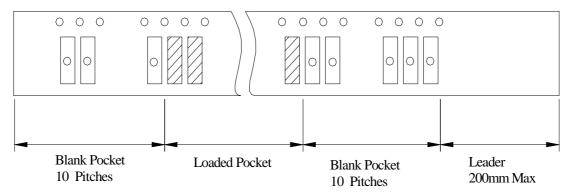
9.2 On reel pack, the following requirements are requested.

# 9.2.1 Reel

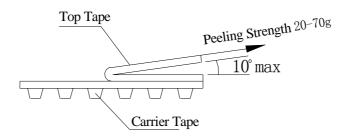


φА	φВ	W	T	Pieces per reel	Carrier tape size
180±3	60min	12.4min	19.4max	1000typ.	12

# 9.2.3 Packing Method Sketch Map



# 9.2.4Test Condition Of Peeling Strength



	Product Specification	oduct Specification AEC Electronics Company Limited	<b>Original Date</b>	11/11/2020	
r routet specification	AEC Electronics Company Limited	PN:	ACLTCS10.7BW590		

# 10 · EIAJ Monthly Code

2017 / 2019 / 2021/ 2023		2018 / 2020 / 2022 / 2024	
MONTH	CODE	MONTH	CODE
JAN	Α	JAN	N
FEB	В	FEB	Р
MAR	С	MAR	Q
APR	D	APR	R
MAY	E	MAY	S
JUN	F	JUN	Т
JUL	G	JUL	U
AUG	Н	AUG	V
SEP	J	SEP	w
ОСТ	K	ОСТ	X
NOV	L	NOV	Υ
DEC	М	DEC	Z

#### 11 · OTHER

#### 11.1 Caution

- 11.1.1 Don't apply excess mechanical stress to the component and terminals at soldering. Do not use this product with bend.
- 11.1.2 Do not clean or wash the component for it is not hermetically sealed.
- 11.1.3 Do not use strong acidity flux, more than 0.2wt% chlorine content, in flow soldering.
- 11.1.4 Don't be close to fire.
- 11.1.5 All kinds of re-flow soldering must not be applied on the component.
- 11.1.6 This specification mentions the quality of the component as a single unit. Please insure the component is thoroughly evaluated in your application circuit

<b>Product Specification</b> AEC Electronics Company Limited	<b>Original Date</b>	11/11/2020	
	ALC Electronics Company Limited	PN:	ACLTCS10.7BW590

- 11.1.7 Expire date (Shelf life) of the products is twelve months after delivery under the conditions of a sealed and an unopened package. Please use the products within twelve months after delivery. If you store the products for a long time (more than twelve months), use carefully because the products may be degraded in the solderability or rusty. Please confirm solderability and characteristics for the products regularly.
- 11.1.8 Please contact us before using the product as automobile electronic component.
- 11.2 Notice
- 11.2.1 Please return one of this specification after your signature of acceptance.
- 11.2.2 When something gets doubtful with this specifications, we shall jointly work to get an agreement.