

1A, 100V - 200V Ultra Fast Surface Mount Rectifier

FEATURES

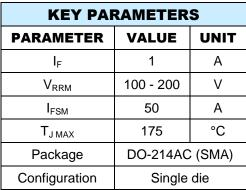
- AEC-Q101 qualified
- Low power loss, high efficiency
- Ideal for automated placement
- Ultra Fast recovery time for high efficiency
- High surge current capability
- Moisture sensitivity level: level 1, per J-STD-020
- RoHS Compliant
- Halogen-free according to IEC 61249-2-21

APPLICATIONS

- DC to DC converter
- Automotive application
- Car lighting
- Snubber
- · Freewheeling application

MECHANICAL DATA

- Case: DO-214AC (SMA)
- Molding compound meets UL 94V-0 flammability rating
- Terminal: Matte tin plated leads, solderable per J-STD-002
- Meet JESD 201 class 2 whisker test
- · Polarity: Indicated by cathode band
- Weight: 0.070g (approximately)











DO-214AC (SMA)



PARAMETER	SYMBOL	ESH2BAH	ESH2CAH	ESH2DAH	UNIT
Marking code on the device		ESH2BA	ESH2CA	ESH2DA	
Repetitive peak reverse voltage	V_{RRM}	100	150	200	V
Reverse voltage, total rms value	$V_{R(RMS)}$	70	105	140	V
Forward current	I _F		1		Α
Peak forward surge current, 8.3ms single half sine-wave superimposed on rated load	I _{FSM}	50		А	
Pulse energy in avalanche mode, non-repetitive (inductive load switch off), L = 120mH	E _{RSM}	20		mJ	
Junction temperature	T_J		- 55 to +175		°C
Storage temperature	T _{STG}	- 55 to +175		°C	

1

THERMAL PERFORMANCE				
PARAMETER	SYMBOL	TYP	UNIT	
Junction-to-lead thermal resistance	$R_{\Theta JL}$	20	°C/W	
Junction-to-ambient thermal resistance	$R_{\Theta JA}$	75	°C/W	

ELECTRICAL SPECIFICATIONS (T _A = 25°C unless otherwise noted)					
PARAMETER	CONDITIONS	SYMBOL	TYP	MAX	UNIT
Forward voltage ⁽¹⁾	I _F = 1A, T _J = 25°C	V _F	-	0.9	V
Reverse current @ rated V _R ⁽²⁾	T _J = 25°C		-	1	μΑ
	T _J = 100°C	I_R	-	10	μA
	T _J = 125°C		-	50	μA
Junction capacitance	1MHz, V _R = 4.0V	CJ	25	-	pF
Reverse recovery time	$I_F = 0.5A, I_R = 1.0A,$ $I_{rr} = 0.25A$	t _{rr}	-	25	ns

Notes:

- 1. Pulse test with PW = 0.3ms
- 2. Pulse test with PW = 30ms

ORDERING INFORMATION				
ORDERING CODE ⁽¹⁾	PACKAGE	PACKING		
ESH2xAH	DO-214AC (SMA)	7,500 / Tape & Reel		

Notes:

1. "x" defines voltage from 100V(ESH2BAH) to 200V(ESH2DAH)



CHARACTERISTICS CURVES

 $(T_A = 25^{\circ}C \text{ unless otherwise noted})$

Fig.1 Forward Current Derating Curve

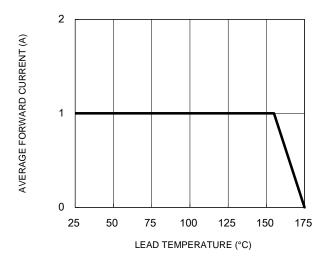


Fig.3 Typical Reverse Characteristics

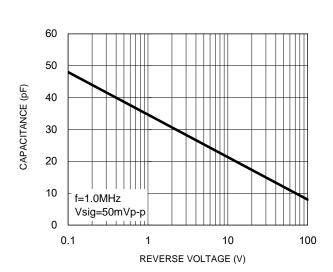
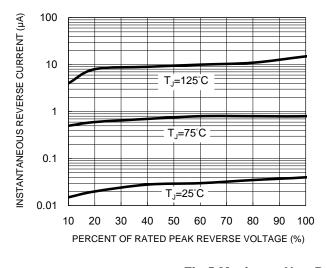


Fig.2 Typical Junction Capacitance

Fig.4 Typical Forward Characteristics



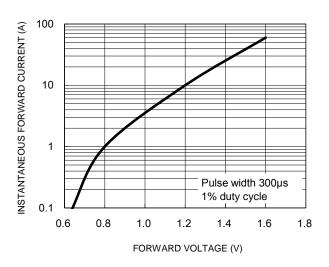
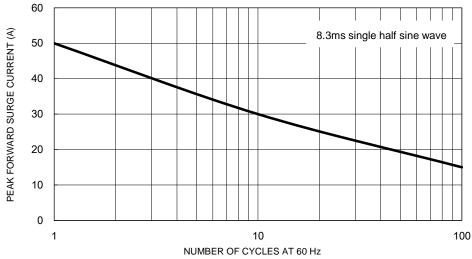


Fig.5 Maximum Non-Repetitive Forward Surge Current

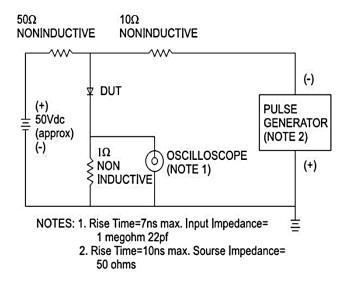


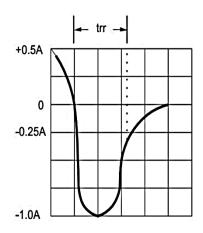
3

CHARACTERISTICS CURVES

 $(T_A = 25^{\circ}C \text{ unless otherwise noted})$

Fig.6 Reverse Recovery Time Characteristic and Test Circuit Diagram

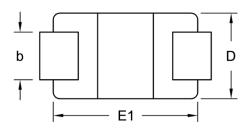


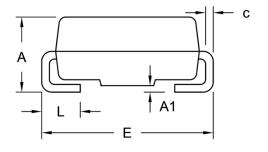




PACKAGE OUTLINE DIMENSIONS

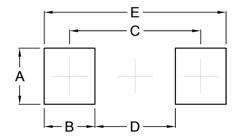
DO-214AC (SMA)





DIM.	Unit (mm)		Unit (t (inch)	
Dilvi.	Min.	Max.	Min.	Max.	
Α	1.99	2.50	0.078	0.098	
A1	0.10	0.20	0.004	0.008	
b	1.27	1.58	0.050	0.062	
С	0.15	0.31	0.006	0.012	
D	2.29	2.83	0.090	0.111	
E	4.95	5.33	0.195	0.210	
E1	4.06	4.60	0.160	0.181	
L	0.90	1.41	0.035	0.056	

SUGGESTED PAD LAYOUT



Symbol	Unit (mm)	Unit (inch)
Α	1.68	0.066
В	1.52	0.060
С	3.93	0.155
D	2.41	0.095
E	5.45	0.215

MARKING DIAGRAM



P/N = Marking Code G = Green Compound

YW = Date Code F = Factory Code



Notice

Specifications of the products displayed herein are subject to change without notice. TSC or anyone on its behalf, assumes no responsibility or liability for any errors or inaccuracies.

Purchasers are solely responsible for the choice, selection, and use of TSC products and TSC assumes no liability for application assistance or the design of Purchasers' products.

Information contained herein is intended to provide a product description only. No license, express or implied, to any intellectual property rights is granted by this document. Except as provided in TSC's terms and conditions of sale for such products, TSC assumes no liability whatsoever, and disclaims any express or implied warranty, relating to sale and/or use of TSC products including liability or warranties relating to fitness for a particular purpose, merchantability, or infringement of any patent, copyright, or other intellectual property right.

The products shown herein are not designed for use in medical, life-saving, or life-sustaining applications. Customers using or selling these products for use in such applications do so at their own risk and agree to fully indemnify TSC for any damages resulting from such improper use or sale.