Features

Regulated Converters

- Regulated output with internal linear regulator
- Isolated 1W power in SMD package
- Up to 2kVDC isolation
- Industry standard pinout
- -40°C to +100°C operating temperature
- IEC/EN/UL62368-1 certified, CB report

Description

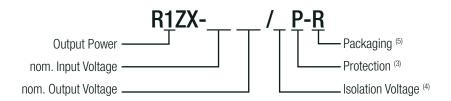
The R1ZX is similar to the R1SX but with the addition of an internal linear regulator to give a precise, load-independent and low noise output. The output is also continuously short circuit protected. In the event of a continuous overload or over-temperature condition, the output will shut down thus protecting the converter from damage. The output will automatically restart once the fault condition has been lifted. Typical applications include isolated 5V supplies for sensor, bus-interface and test and measurement circuits.

Selection Guide					
Part Number	nom. Input Voltage [VDC]	Output Voltage [VDC]	Output Current [mA]	Efficiency typ. ⁽¹⁾ [%]	max. Capacitive Load ⁽²⁾ [μF]
R1ZX-0505/P (3)	5	5	200	68	1000

Notes:

Note1: Efficiency is tested at nominal input and full load at +25°C ambient Note2: Max Cap Load is tested at nominal input and full resistive load

Model Numbering



Notes:

Note3: standard part is with continuous short circuit protection

Note4: without suffix, standard isolation voltage (1kVDC/1 second)

with suffix "/H", high isolation voltage (2kVDC/1 second)

Note5: with suffix "-R", standard packaging tape and reel with suffix "-Tray" for optional tray packaging

Ordering Examples:

R1ZX-0505/P-R	5Vin	5Vout	Single Output	1kVDC/ 1 minute isolation	with SCP function	
R1ZX-0505/HP-R	5Vin	5Vout	Single Output	2kVDC/1 minute isolation	with SCP function	1
R1ZX-0505/P-Tray	5Vin	5Vout	Single Output	1kVDC/ 1 minute isolation	with SCP function	
R1ZX-0505/HP-Tray	5Vin	5Vout	Single Output	2kVDC/1 minute isolation	with SCP function	
•						



R₁ZX

1 Watt SMD Single Output











UL62368-1 certified CAN/CSA-C22.2 No. 62368-1-14 certified UL60950-1 certified CAN/CSA-C22.2 No. 60950-1-07 certified IEC/EN62368-1 certified IEC/EN60950-1 certified CB report EN55032 compliant

www.recom-power.com REV.: 1/2019 EC0-1

tape and reel packaging

tape and reel packaging tray packaging tray packaging



R₁ZX

Series

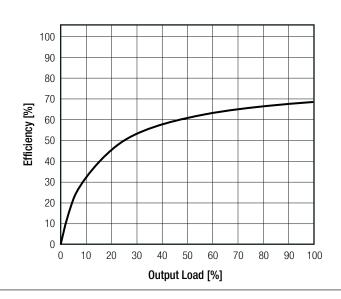
Specifications (measured @ Ta= 25°C, nom. Vin, full load and after warm-up unless otherwise stated)

BASIC CHARACTERISTICS				
Parameter	Condition	Min.	Тур.	Max.
Internal Input Filter				capacitor
Input Voltage Range	nom. Vin = 5VDC		±5.0%	
Input Current			300mA	
Quiescent Current	nom. Vin = 5VDC		20mA	
Minimum Load		0%		
Internal Operating Frequency		20kHz		
Output Ripple and Noise (6)	20MHz BW		30mVp-p	100mVp-p

Notes:

Note6: Measurements are made with a 0.1µF MLCC across output. (low ESR)

Efficiency vs. Load



REGULATIONS	1								
Parameter				Conditio	n				Value
Output Accuracy									-0.5 typ. / ±2.0% max.
Line Regulation			low line t	o high lin	e, full loa	ad			±1.0% max.
Load Regulation			0%	to 100%	load				0.5 typ. / 1.0% max.
Deviation vs. Load	2.0							\neg	
	1.5							_	
	1.0								
	Deviation [%]							_	
	-0.5 Dev								
	-1.0							\dashv	
	-1.5				_			\dashv	
	-2.0 L	10 20	30 4	40 50	60	70 80	90	100	
			n	utput Lo	[%] he				



R₁ZX

Series

Specifications (measured @ Ta= 25°C, nom. Vin, full load and after warm-up unless otherwise stated)

PROTECTIONS					
Parameter		Туре		Value	
Short Circuit Protection (SCP)		below 100m€	2	continuous, automatic recovery	
In alastica Malasca	1/D +- 0/D	standard	tested for 1 second rated for 1 minute (7)	1kVDC 500VAC	
Isolation Voltage I/P	I/P to O/P	with suffix "/H"	tested for 1 second rated for 1 minute (7)	2kVDC 1kVAC	
Isolation Resistance				10GΩ min.	
Isolation Capacitance				100pF max.	
Leakage Current		standard with suffix "/H	"	1µА max. 2µА max.	
Insulation Grade				functional	

Notes:

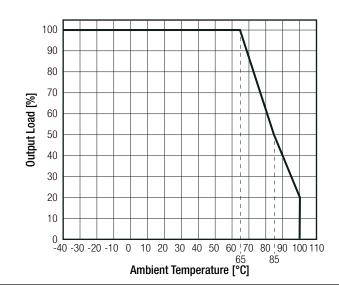
Note7: For repeat Hi-Pot testing, reduce the time and/or the test voltage

Note8: Refer to local safety regulations if input over-current protection is also required. Recommended fuse: slow blow type

ENVIRONMENTAL			
Parameter	Condition		Value
Operating Temperature Range	full load @ natural convection 0.1	m/s (see graph)	-40°C to +65°C
Operating Altitude			5000m
Operating Humidity	non-condensing		5% - 95% RH max.
Pollution Degree			PD2
Vibration			according to MIL-STD-202G
MTBF	according to MIL-HDBK-217F, G.B.	+25°C	14400 x 10 ³ hours
INITOI	according to MIL-HDBK-217F, G.B.	+65°C	3700 x 10 ³ hours

Derating Graph

(@ Chamber and natural convection 0.1m/s)





R1ZX

Series

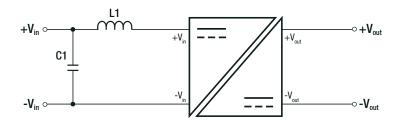
ECO-4

Specifications (measured @ Ta= 25°C, nom. Vin, full load and after warm-up unless otherwise stated)

SAFETY AND CERTIFICATIONS			
Certificate Type (Safety)	Report / File Number	Standard	
Audio/video, information and communication technology equipment - Safety		UL62368-1, 2nd Edition, 2014	
requirements	E224736	CAN/CSA -C22.2 No. 62368-1-14, 2nd Edition	
Information Technology Equipment, General Requirements for Safety	LZZ4730	UL60950-1, 2nd Edition, 2014	
information fectinology Equipment, deficial nequirements for Safety		CAN/CSA C-22.2 No. 60950-1-07, 2nd Edition	
Audio/video, information and communication technology equipment - Safety		IEC62368-1:2014, 2nd Edition	
requirements (CB Scheme)	E224736-4788277362-1	12002300 1.2014, 2114 Edition	
Audio/video, information and communication technology equipment - Safety	LZZ4730 4700Z1730Z 1	EN62368-1:2014 + A11:2017	
requirements		LIVOZOOO 1.2014 1 /\(\text{11.2017}\)	
Information Technology Equipment, General Requirements for Safety (CB Scheme)	E224736-4788277362-2	IEC60950-1:2005, 2nd Edition + A2:2013	
Information Technology Equipment, General Requirements for Safety	E224130-4100211302-2	EN60950-1:2006 + A2:2013	
RoHS2+		RoHS 2011/65/EU + AM2015/863	
EMC Compliance	Condition	Standard / Criterion	
Electromagnetic Compatibility of Multimedia Equipment - Emission	with external filter	FN55032:2015 + AC:2016 Class B	

EMC Compliance	Condition	Standard / Criterion
Electromagnetic Compatibility of Multimedia Equipment - Emission	with external filter	EN55032:2015 + AC:2016, Class B
Requirements	(see filter suggestion below)	EN00032.2010 + A0.2010, Glass B
ESD Electrostatic discharge immunity test	Air: ±6kV; Contact: ±4kV	EN61000-4-2:2009, Criteria A
Fast Transient and Burst Immunity	±0.5kV	EN61000-4-4:2012, Criteria A
Surge Immunity	±1.0kV	EN61000-4-5:2017, Criteria A

EMC Filtering Suggestions for EN55032



Component List Class A

C1	L1
2.2µF	<u>5.6μH choke</u>
10V MLCC	RLS-567

Component List Class B

C1	L1
10µF	5.6µH choke
10V MLCC	<u>RLS-567</u>

DIMENSION and PHYSICAL CHARACTERISTICS					
Parameter	Туре	Value			
Material	base PCB	black plastic, (UL94V-0) FR4, (UL94V-0)			
Dimension (LxWxH)		15.24 x 11.10 x 8.5mm			
Weight		1.6g typ.			

continued on next page

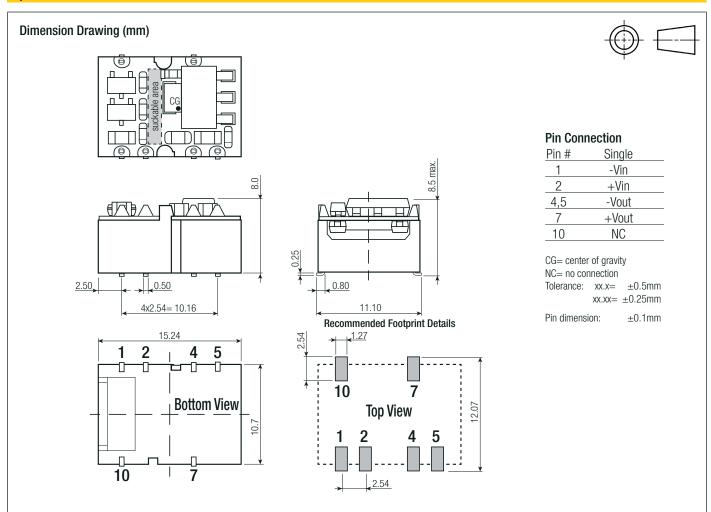
www.recom-power.com REV.: 1/2019



R₁ZX

Series

Specifications (measured @ Ta= 25°C, nom. Vin, full load and after warm-up unless otherwise stated)



PACKAGING INFORMATION					
	tape and reel (carton)	355.0 x 340.0 x 35.0mm			
Packaging Dimension (LxWxH)	reel	330.2 x 330.2 x 30.0mm			
	tray	260.0 x 205.0 x 27.0mm			
Packaging Quantity	tape and reel	250pcs			
	tray	30pcs			
Tape Width		24.0mm			
Storage Temperature Range		-55°C to +125°C			
Storage Humidity		5% - 95% RH max.			

The product information and specifications may be subject to changes even without prior written notice. The product has been designed for various applications; its suitability lies in the responsibility of each customer. The products are not authorized for use in safety-critical applications without RECOM's explicit written consent. A safety-critical application is an application where a failure may reasonably be expected to endanger or cause loss of life, inflict bodily harm or damage property. The applicant shall indemnify and hold harmless RECOM, its affiliated companies and its representatives against any damage claims in connection with the unauthorized use of RECOM products in such safety-critical applications.