Taiwan Semiconductor

1.2A, 200V - 1000V Standard Surface Mount Rectifier

FEATURES

- AEC-Q101 qualified
- Ideal for automated placement
- Compact package size
- High surge current capability
- Low power loss, high efficiency
- Moisture sensitivity level: level 1, per J-STD-020
- RoHS Compliant
- Halogen-free according to IEC 61249-2-21

APPLICATIONS

- DC to DC converter
- Automotive application
- Car lighting
- Snubber
- General purpose

MECHANICAL DATA

- Case: SOD-123HE
- Molding compound meets UL 94V-0 flammability rating
- Terminal: Matte tin plated leads, solderable per J-STD-002
- Meet JESD 201 class 2 whisker test
- Polarity: Indicated by cathode band
- Weight: 0.022g (approximately)

ABSOLUTE MAXIMUM RATINGS (T _A = 25°C unless otherwise noted)							
PARAMETER	SYMBOL	S1D LSH	S1G LSH	S1J LSH	S1K LSH	S1M LSH	UNIT
Marking code on the device		1DLS	1GLS	1JLS	1KLS	1MLS	
Repetitive peak reverse voltage	V _{RRM}	200	400	600	800	1000	V
Reverse voltage, total rms value	V _{R(RMS)}	140	280	420	560	700	V
Forward current	I _F	1.2			А		
Peak forward surge current, 8.3ms single half sine-wave superimposed on rated load	I _{FSM}	50			А		
Junction temperature	TJ	- 55 to +175			°C		
Storage temperature	T _{STG}	- 55 to +175			°C		

KEY PARAMETERS				
PARAMETER	PARAMETER VALUE UNI			
I _F	1.2	А		
V _{RRM}	200 - 1000 V			
I _{FSM}	50 A			
T _{J MAX}	175 °C			
Package	SOD-123HE			
Configuration	Single die			



SOD-123HE





Taiwan Semiconductor

THERMAL PERFORMANCE				
PARAMETER	SYMBOL	ТҮР	UNIT	
Junction-to-lead thermal resistance	R _{ƏJL}	46	°C/W	
Junction-to-ambient thermal resistance	R _{ØJA}	86	°C/W	
Junction-to-case thermal resistance	R _{eJC}	50	°C/W	

Thermal Performance Note: Units mounted on PCB (5mm x 5mm Cu pad test board)

ELECTRICAL SPECIFICATIONS ($T_A = 25^{\circ}C$ unless otherwise noted)					
PARAMETER	CONDITIONS	SYMBOL	ТҮР	MAX	UNIT
Forward voltage ⁽¹⁾	I _F = 1.2A, T _J = 25°C	V _F	-	1.3	V
Reverse current @ rated V _R ⁽²⁾	$T_J = 25^{\circ}C$		-	5	μA
Reverse current @ rated v _R	T _J = 125°C	IR	-	150	μA

Notes:

1. Pulse test with PW = 0.3ms

2. Pulse test with PW = 30ms

ORDERING INFORMATION

ORDERING CODE ⁽¹⁾	PACKAGE	PACKING		
S1xLSH	SOD-123HE	10,000 / Tape & Reel		

Notes:

1. "x" defines voltage from 200V(S1DLSH) to 1000V(S1MLSH)



CHARACTERISTICS CURVES

 $(T_A = 25^{\circ}C \text{ unless otherwise noted})$

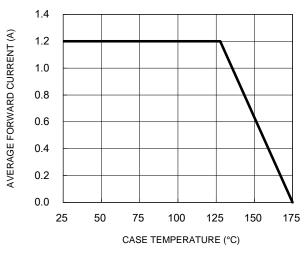
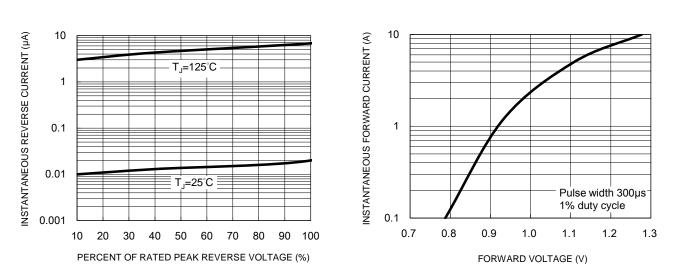


Fig.1 Forward Current Derating Curve

Fig.3 Typical Reverse Characteristics



100

10

1

0.1

CAPACITANCE (pF)

Fig.5 Maximum Non-Repetitive Forward Surge Current

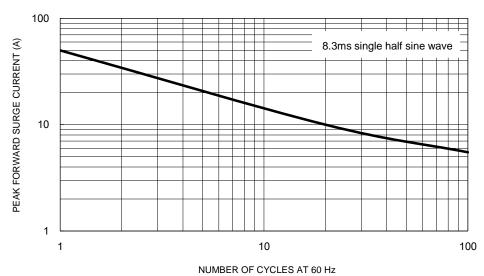


Fig.2 Typical Junction Capacitance

10

REVERSE VOLTAGE (V)

Fig.4 Typical Forward Characteristics

100

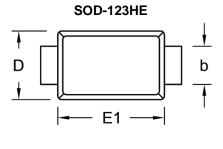
+++++

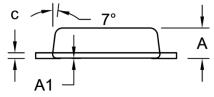
1

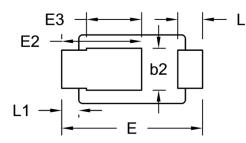
f=1.0MHz Vsig=50mVp-p

PACKAGE OUTLINE DIMENSIONS

5 TAIWAN SEMICONDUCTOR

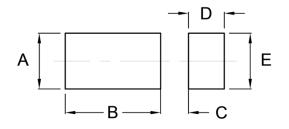






DIM.	Unit (mm)		Unit	it (inch)	
	Min.	Max.	Min.	Max.	
A	0.75	0.85	0.030	0.033	
A1	0.00	0.02	0.000	0.001	
b	0.85	1.15	0.033	0.045	
b2	0.95	1.25	0.037	0.049	
с	0.10	0.20	0.004	0.008	
D	1.65	1.95	0.065	0.077	
E	3.50	3.90	0.138	0.154	
E1	2.60	3.00	0.102	0.118	
E2	1.90	2.30	0.075	0.091	
E3	1.35	1.55	0.053	0.061	
L	0.55	0.75	0.022	0.030	
L1	0.35	0.55	0.014	0.022	

SUGGESTED PAD LAYOUT



Symbol	Unit (mm)	Unit (inch)
A	1.40	0.055
В	2.40	0.094
С	0.70	0.028
D	0.90	0.035
E	1.40	0.055

MARKING DIAGRAM



YW = Date Code

F = Factory Code



Taiwan Semiconductor

Notice

Specifications of the products displayed herein are subject to change without notice. TSC or anyone on its behalf, assumes no responsibility or liability for any errors or inaccuracies.

Purchasers are solely responsible for the choice, selection, and use of TSC products and TSC assumes no liability for application assistance or the design of Purchasers' products.

Information contained herein is intended to provide a product description only. No license, express or implied, to any intellectual property rights is granted by this document. Except as provided in TSC's terms and conditions of sale for such products, TSC assumes no liability whatsoever, and disclaims any express or implied warranty, relating to sale and/or use of TSC products including liability or warranties relating to fitness for a particular purpose, merchantability, or infringement of any patent, copyright, or other intellectual property right.

The products shown herein are not designed for use in medical, life-saving, or life-sustaining applications. Customers using or selling these products for use in such applications do so at their own risk and agree to fully indemnify TSC for any damages resulting from such improper use or sale.