



Spec No.: DS30-2001-096Effective Date: 11/01/2001

Revision: A

LITE-ON DCC

RELEASE

BNS-OD-FC001/A4

Property of Lite-On Only

FEATURES

- *0.52 INCH (13.2-mm) DIGIT HEIGHT.
- *CONTINUOUS UNIFORM SEGMENTS.
- *LOW POWER REQUIREMENT.
- *EXCELLENT CHARACTERS APPEARANCE.
- *HIGH BRIGHTNESS & HIGH CONTRAST.
- *WIDE VIEWING ANGLE.
- * SOLID STATE RELIABILITY.
- *CATEGORIZED FOR LUMINOUS INTENSITY.

DESCRIPTION

The LTS-547AJD is a 0.52-inch (13.2-mm) height single digit display. This device utilizes AlInGaP Hyper Red LED chips, which are made from AlInGaP on a non-transparent GaAs substrate, and has a gray face and white segments.

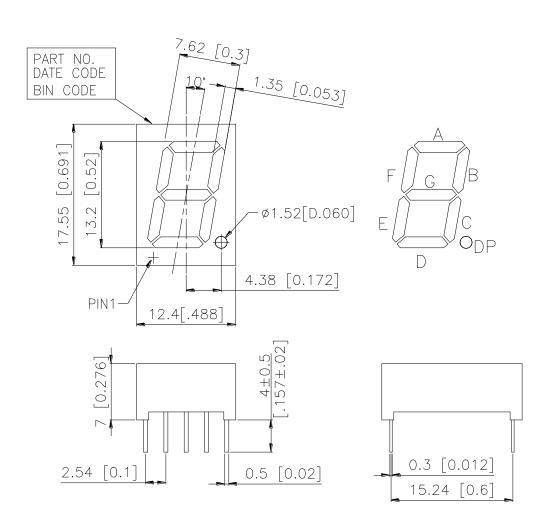
DEVICE

PART NO.	DESCRIPTION			
AlInGaP Hyper Red	Common Cathode,			
LTS-547AJD	Rt. Hand decimal			

PART NO.: LTS-547AJD PAGE: 1 of 5

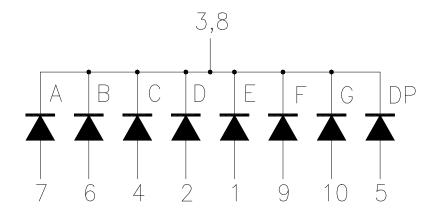
Property of Lite-On Only

PACKAGE DIMENSIONS



NOTES: All dimensions are in millimeters. Tolerances are \pm 0.25-mm (0.01") unless otherwise noted.

INTERNAL CIRCUIT DIAGRAM



PART NO.: LTS-547AJD PAGE: 2 of 5

Property of Lite-On Only

PIN CONNECTION

No.	CONNECTION				
1	ANODE E				
2	ANODE D				
3	COMMON CATHODE				
4	ANODE C				
5	ANODE D.P.				
6	ANODE B				
7	ANODE A				
8	COMMON CATHODE				
9	ANODE F				
10	ANODE G				

PART NO.: LTS-547AJD PAGE: 3 of 5

Property of Lite-On Only

ABSOLUTE MAXIMUM RATING AT Ta=25°C

PARAMETER	MAXIMUM RATING	UNIT			
Power Dissipation Per Segment	70	mW			
Peak Forward Current Per Segment (1/10 Duty Cycle, 0.1ms Pulse Width)	90	mA			
Continuous Forward Current Per Segment	25	mA			
Derating Linear From 25 ^o C Per Segment	0.33	mA/ ⁰ C			
Reverse Voltage Per Segment	5	V			
Operating Temperature Range	-35 ⁰ C to +85 ⁰ C				
Storage Temperature Range	-35° C to $+85^{\circ}$ C				
Solder Temperature 1/16 inch Below Seating Plane for 3 Seconds at 260°C					

ELECTRICAL / OPTICAL CHARACTERISTICS AT Ta=25°C

PARAMETER	SYMBOL	MIN.	TYP.	MAX.	UNIT	TEST CONDITION
Average Luminous Intensity	Iv	320	700		μcd	I _F =1mA
Peak Emission Wavelength	λρ		650		nm	I _F =20mA
Spectral Line Half-Width	Δλ		20		nm	I _F =20mA
Dominant Wavelength	λd		639		nm	I _F =20mA
Forward Voltage Per Segment	VF		2.1	2.6	V	I _F =20mA
Reverse Current Per Segment	IR			10	μΑ	V _R =5V
Luminous Intensity Matching Ratio	Iv-m			2:1		I _F =1mA

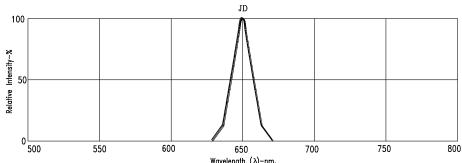
Note: Luminous intensity is measured with a light sensor and filter combination that approximates the CIE (Commision Internationale De L'Eclariage) eye-response curve.

PART NO.: LTS-547AJD PAGE: 4 of 5

Property of Lite-On Only

TYPICAL ELECTRICAL / OPTICAL CHARACTERISTIC CURVES

(25°C Ambient Temperature Unless Otherwise Noted)



 $\label{eq:wavelength} \mbox{Wavelength (λ)-nm.} \\ \mbox{Fig1. RELATIVE INTENSITY VS. WAVELENGTH}$

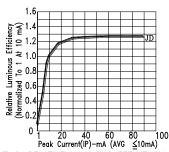
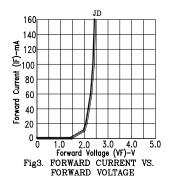


Fig2. RELATIVE LOWINOUS EFFICIENCY (LUMINOUS INTENSITY PER UNIT CURRENT) VS. PEAK CURRENT



35 25 JD 20 월 15 . ₹10 5 0 10 20 30 40 50 60 70 80 90 Ambient Temperature (TA)-C Fig5. MAX. ALLOWABLE DC CURRENT VS. AMBIENT TEMPERATURE.

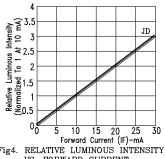


Fig4. RELATIVE LUMINOUS INTENSITY
VS. FORWARD CURRENT

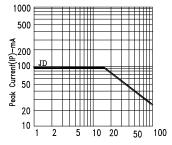


Fig6. MAX. PEAK CURRENT VS. DUTY CYCLE % (REFRESH RATE 1KHz)

NOTE: JD=AlInGaP HYPER RED

PART NO.: LTS-547AJD PAGE: 5 of 5